# Regional workshop on strengthening the collection and use of international migration data in the context of the 2030 Agenda for Sustainable Development

from 31 January to 3 February 2017 in Bangkok, Thailand.

#### K.W.S. Saddhananda

**Deputy Director Statistics** 

Department of Labour, Sri Lanka

**Member of the National Statistical Office (DCS)** 

#### 1. International migrants definitions

#### 1.1 Administrative Definition

If a person moved out of the country for a moment or a person comes in to the country for a moment is concerned as international in migration or international out migration. Exclude transit passengers.

(Department of Immigration and Emigration definition)

#### 1. International migrants definitions

#### 1.2 Census Definition

The household members who have gone abroad for a duration of more than 6 months other than for permanent residence is concerned as living abroad persons. Information on household members who have been abroad for 6 months or less should not be given here as they are already concerned as usual residents.

(Department of Census and Statistics in Sri Lanka)

#### 2. Major sources of migration statistics

2.1 Arrivals and Departures through the Immigration counter (Department of Immigration and Emigration in Sri Lanka)

2.2 Registration list of foreign employees.

(Sri Lanka Bureau of Foreign Employment)

The persons who are going abroad for employment with registration are included in the list.

2.3 Population and Housing Census report 2012

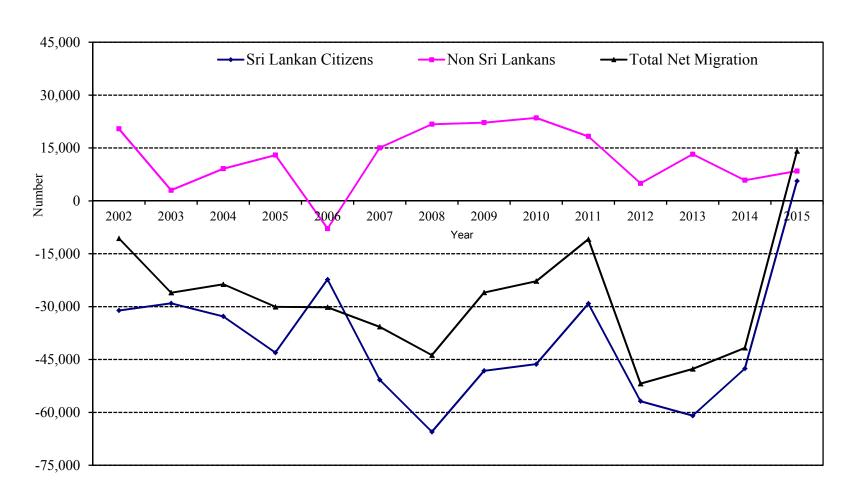
(Department of Census and Statistics in Sri Lanka)

# 3. Coordination Mechanism to combine different sources of migration data

The office of the Foreign Employment Bureau has established at Immigration and Emigration counters to check the citizens who are going abroad for employments at the departure counter. But no arrangements for arrivals.

No formal coordination mechanism to combine sources of migration data

FIGURE 1.9: INTERNATIONAL NET MIGRATION PATTERN IN SRI LANKA 2002 - 2015



Source : Department of Immigration and Emigration Sri Lanka

Table 1.17B: INTERNATIONAL NET MIGRATION
BY NATIONALITY, 2002 - 2015

Year	Net Migration						
	Sri Lankan Citizens	Non Sri Lankans	Total				
2002	-31,084	20,432	-10,652				
2003	-29,067	3,020	-26,047				
2004	-32,778	9,112	-23,666				
2005	-43,058	12,975	-30,083				
2006	-22,314	-7,867	-30,181				
2007	-50,776	15,054	-35,722				
2008	-65,522	21,748	-43,774				
2009	-48,208	22,189	-26,019				
2010	-46,314	23,527	-22,787				
2011	-29,153	18,290	-10,863				
2012	-56,828	4,974	-51,854				
2013	-60,930	13,241	-47,689				
2014	-47,579	5,860	-41,719				
2015	5,657	8,464	14,121				
Total	-557,954	171,019	-386,935				

Source : Department of Immigration and Emigration Sri Lanka

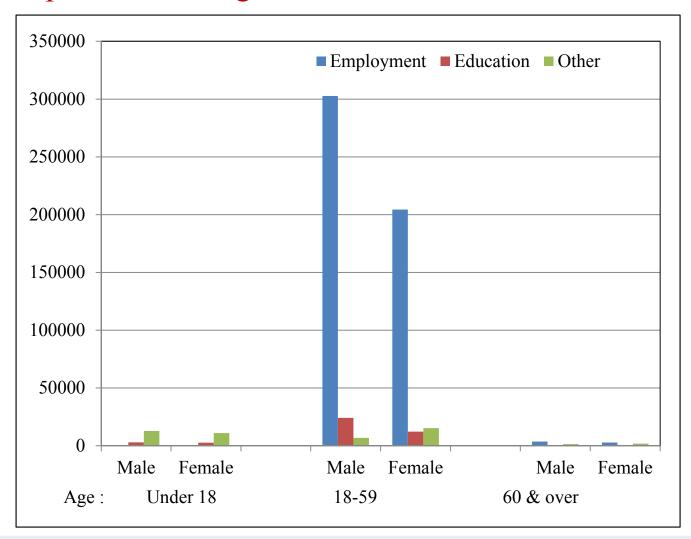


Figure : Population living abroad temporary by reason for going abroad, age and sex

Source: Census of Population and Housing Report 2012 (Table A48)

Table A48: Population living abroad temporary by reason for going abroad, age and sex

	All Ages			Under 18		18 - 59			60 & over			
	Total	Male	Female	Total	Male	Female	Total	Male	Female	Total	Male	Female
Total Abroad Population	604,540	354,462	250,078	29,218	15,653	13,565	565,460	333,582	231,878	9,862	5,227	4,635
Employment	513,527	306,368	207,159	-	-	-	507,066	302,696	204,370	6,461	3,672	2,789
Education	42,095	27,101	14,994	5,562	2,905	2,657	36,373	24,089	12,284	160	107	53
Other	48,918	20,993	27,925	23,656	12,748	10,908	22,021	6,797	15,224	3,241	1,448	1,793

Source : Census of Population and Housing Report 2012

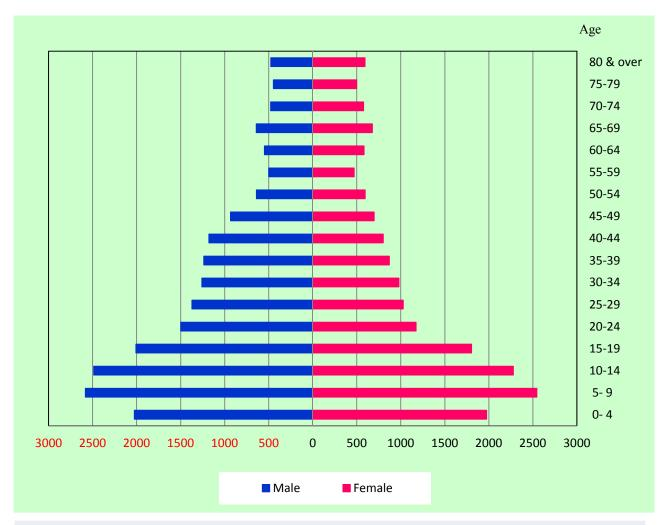


Figure : Age Pyramid for the Foreign Born Population - 2012

Source: Census of Population and Housing Report 2012 (Table A18)

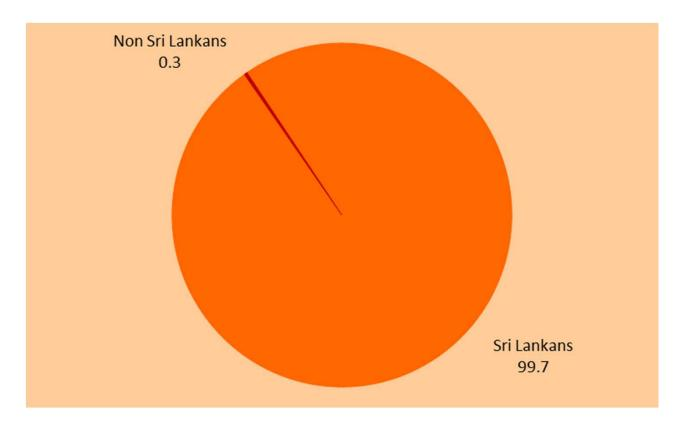


Figure: Percentage distribution for nationality of employees

The above pie chart shows the nationality of employees as Sri Lankan workers and Non Sri Lankan workers in Organized private sector.

Source : Annual Employment Survey 2016 Department of Labour in Sri Lanka

#### **Approximate Crude Estimation**

Estimated number of Employees in organized private sector in Sri Lanka 2016 is 26,49028

Estimated number of Establishment in organized private sector in Sri Lanka 2016 is 70158

Estimated number of foreign citizens who engaged in employments in 2016 is

2649028 \* 0.003 = 7947

≈ Labour in migrants in Sri Lanka

Source : Annual Employment Survey 2016 Department of Labour in Sri Lanka

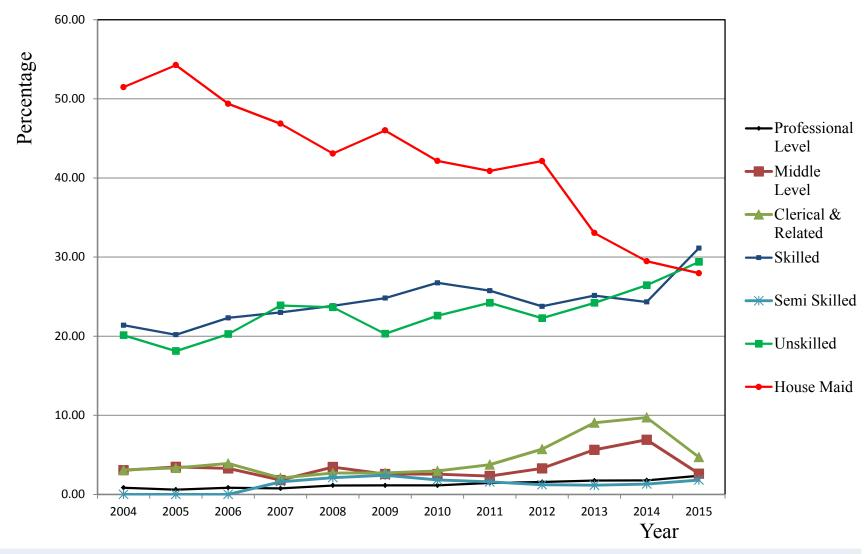


Figure: DEPARTURES FOR FOREIGN EMPLOYMENT BY MAJOR OCCUPATIONAL LEVELS, 2004 - 2015

Source : Sri Lanka Bureau of Foreign Employment

